

Safe & quick inspection

No traffic regulation required



Compliance

Inspection light remains on while driving





-New Tunnel Inspection—

Vehicle dedicated to tunnel inspection



Through facility diagnosis, our company solves customers' problems and provides local society with "Safety and Security"













New Tunnel Inspection



Vehicle dedicated to tunnel inspection

Feature 1

Safe & quick

Feature 2
3D simultaneous measurements

Feature 3

High accuracy

Feature 4

Intuitive!!

total distance of about 4,000 km. Our

The total number of road tunnels is currently around 10,000, which extend a total distance of about 4,000 km. Our company adopts exclusive vehicles (which we call MIMM) and develops technology which enables inspecting and examining a large number of tunnels efficiently and with a high level of accuracy. MIMM allows you to capture image data and 3D laser data in one single measurement.


These images are comprehensively analyzed and a wide range of cracks (deformed states) in the concrete walls of the tunnel can be expressed visually along with any deformation. Enabling you to intuitively understand any abnormal areas, MIMM is well suited for examining tunnels.

New product

MIMM Compact Measurement System

Camera system

Laser system



Features

- (1) Compact, but equipped with a laser and camera system which enables simultaneous measurements
- (2) On-site assembly is possible when conducting measurements
- (3) Measurements are possible using the portable battery



Railway tunnel




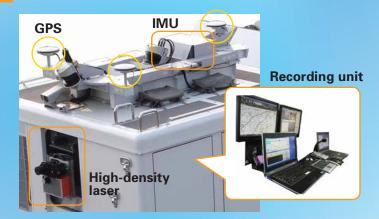
Water supply canal



Carried by a light truck

2 Measurement System Outputs





Main specification

- GPS (3 units), IMU (Inertial Measurement Unit), camera and high-density laser scanner are integrated to comprise one unit.
- · 3 GPS units capture the vehicle position with a high level of accuracy, which enables the 3-dimensional space of roadway surfaces and surrounding areas to be measured with a high level of accuracy, within 10 cm of absolute accuracy and within 1 cm of relative accuracy.

MIMM image measurement technology

Camera part

Recorder





Lighting system


Main specification

- · Consists of a lighting system, a camera that captures the standard tunnel wall in high-resolution images of 2 mm/pixel and a recorder that records captured images continuously.
- The camera can be quickly adjusted for any shape of tunnel by combining with an electric universal head in order to film high-definition images at the optimum angle.

(1) Laser measurement output



Group of points in a tunnel CSV format, coordinates and GPS time



Section DWG Cut the section every 20 m


New analysis -



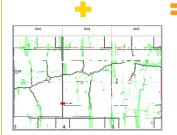
Analyze a group of points in the tunnel and measure the dimensions of their relative

Compared with current analysis, provides low-cost, simple and intuitive results.


(2) Image measurement output



Filmed development image jpg-format, at every single span

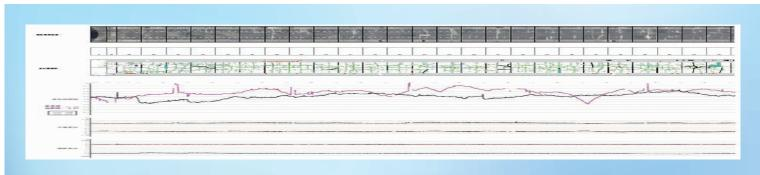


Deformation development plan View using CAD software (dwg format also available)



You can have an accurately designed detailed inspection and repair plan!

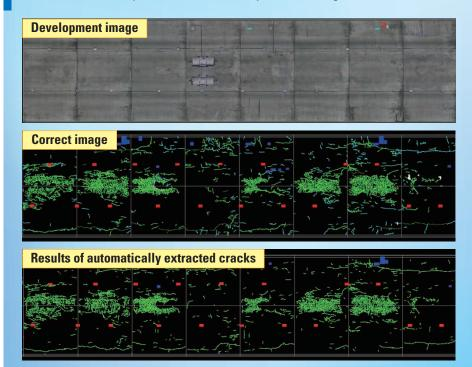
(1) + (2) Record the shape dimensions and the deformation of the entire tunnel, for age management

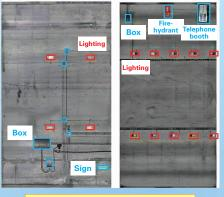


New Development –

No. 1 Automatic extraction using Al learning

Automatically extract cracks and objects from images



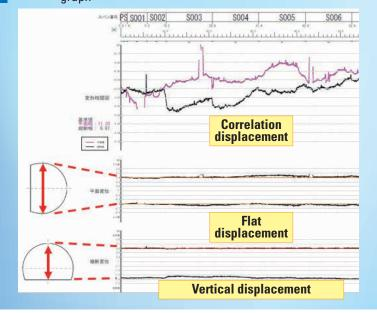


Results of extracting objects



Result of extracting water leakage and free lime

No. 2 Point group analysis to measure section displacement Output tunnel displacement (vertical, horizontal) on a graph



No. 3 Composite support software of images Compound images from multiple cameras using a

compound images from multiple cameras using a semi-automatic process



Process concept



Composite image





Keisokukensa Co., Ltd.

1-8-3 Jinnoharu, Yahatanishiku, Kitakyushu 807-0821

TEL. +81-93-642-8231 (main) FAX. +81-93-641-2010

http://www.keisokukensa.co.jp

